VALID POSTING PERIOD

[Version 1]



QNE TIPS

Product: QNE Optimum Version: 1.00

Doc No :1 Page No: 1 of 3

REV. No	Nature of Change	Prepared By	Prepared Date	Reviewed & Approved by
1.0	Valid Posting Period	Hazel	31/12/2020	Weina

Amendment Record

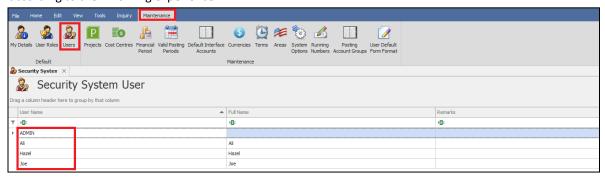


QNE TIPS			
Product : QNE Optimum	Version: 1.00		
Doc No : 1	Page No: 2 of 3		

SCENARIO

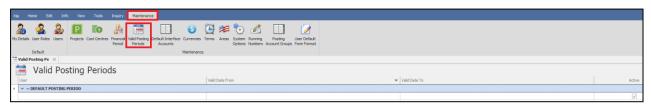
How to lock certain period of transaction so that the staff unable to edit/ delete.

There are 4 staff working in account department and I would like to set different valid posting period for them according to their working experience.



SOLUTION

1. Go to Maintenance > Valid Posting Period

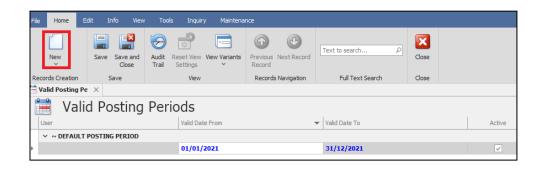


2. Set a Default Posting Period as below: *Default Posting Period=A period that every staff able to access

*TICK = ALLOW, UNTICK = NOT ALLOW



3. Click "New"





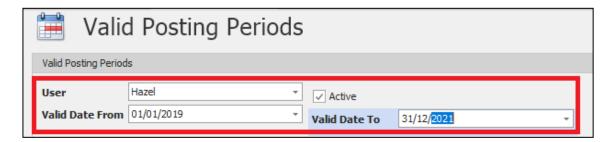
QNE TIPS			
Product : QNE Optimum	Version: 1.00		
Doc No : 1	Page No: 3 of 3		

4. Now we set different Valid posting period for senior accountant Hazel as below:



5. Select User "Hazel" then key in "Valid Date From" and "Valid Date To"> Then save.

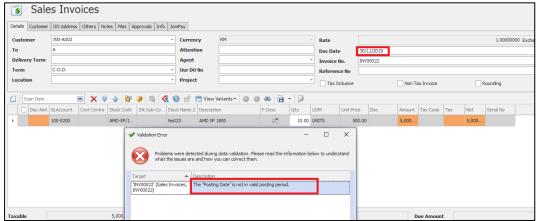
Hazel able to access transaction from 01/01/2019 to 31/12/2021



6. After save then you can see the record as below:



7. If Other staff trying to amend transaction 2019 or earlier, system will prompt a warning message as below:



*Example: Ali is allowed to key in / amend transaction from 01/01/2021 to 31/12/2021 ONLY, so when he trying to edit INV00022 (30/11/2019). System not allowed him to do so.

