

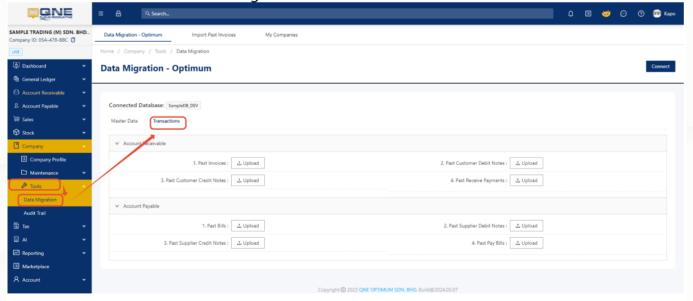
How to migrate Past Transaction from Delphi/Optimum/Others Software to QNE Al Cloud Accounting Software

Effortlessly Importing Past Due Invoices into QNE AI Cloud Accounting's as Opening Balance.



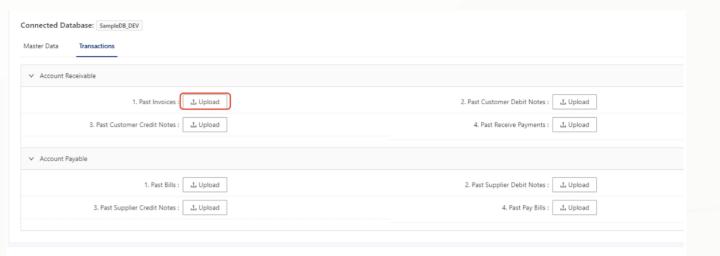
Solution

1st - Press 'Tools' > Press 'Data Migration' > Press 'Transactions'.

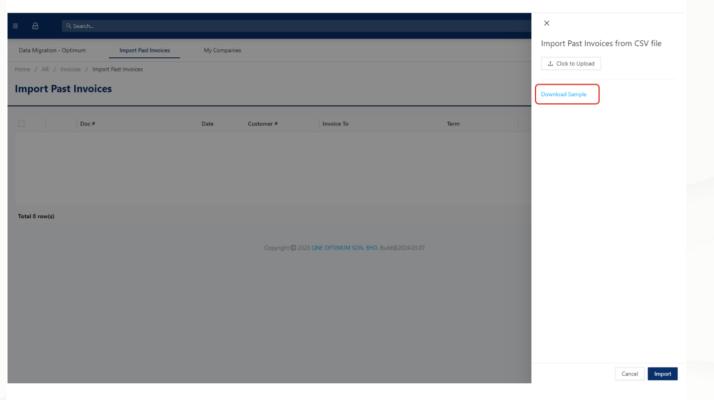


2nd - if i wants to get Past Invoices template, Press 'Upload'



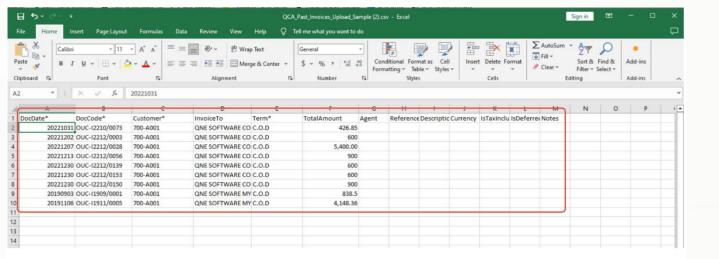


3rd - After Press 'Upload' > below screen will prompt out > Press 'Download Sample'



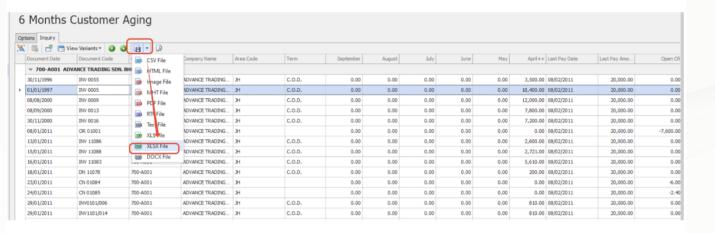
Below is Sample Excel





Note: if from Others Software, User can follow the Column fill in the requirement.

If User from Delphi/Optimum, can generate Aging report, then export to Excel.



this is Optimum Excel Datasheet



4	A D	U	U	E	-	U	п		,	N	L	IAI	IN	U	r	u
1 Do	cument Date Document Code	Company Code	Company Name *	Area Code	▼ Term	✓ Septemb ✓	Augi →	Jt 🕶	Ju▼	M =	April -	Last Pay Date	mount Lo	Open 🔻	Balan 🕶	Total Balan
2 700	0-A001 ADVANCE TRADING SDN. F	HD.														
3	30/11/1996 INV 0055	700-A001	ADVANCE TRADIN	JH	C.O.D.	0.00	0.00	0.00	0.00	0.00	3,500.00	08/02/2011	20,000.00	0.00	3,500.00	3,500.0
4	01/01/1997 INV 0005	700-A001	ADVANCE TRADIN	JH	C.O.D.	0.00	0.00	0.00	0.00	0.00	10,400.00	08/02/2011	20,000.00	0.00	10,400.00	13,900.0
5	08/08/2000 INV 0009	700-A001	ADVANCE TRADIN	JH	C.O.D.	0.00	0.00	0.00	0.00	0.00	12,000.00	08/02/2011	20,000.00	0.00	12,000.00	25,900.0
6	08/09/2000 INV 0013	700-A001	ADVANCE TRADIN	JH	C.O.D.	0.00	0.00	0.00	0.00	0.00	7,800.00	08/02/2011	20,000.00	0.00	7,800.00	33,700.0
7	30/11/2000 INV 0016	700-A001	ADVANCE TRADIN	JH	C.O.D.	0.00	0.00	0.00	0.00	0.00	7,200.00	08/02/2011	20,000.00	0.00	7,200.00	40,900.0
8	08/01/2011 OR 01001	700-A001	ADVANCE TRADIN	JH		0.00	0.00	0.00	0.00	0.00	0.00	08/02/2011	20,000.00	-7,600.00	-7,600.00	33,300.0
9	13/01/2011 INV 11086	700-A001	ADVANCE TRADIN	JH	C.O.D.	0.00	0.00	0.00	0.00	0.00	2,600.00	08/02/2011	20,000.00	0.00	2,600.00	35,900.0
10	15/01/2011 INV 11088	700-A001	ADVANCE TRADIN	JH	C.O.D.	0.00	0.00	0.00	0.00	0.00	2,721.00	08/02/2011	20,000.00	0.00	2,721.00	38,621.0
11	16/01/2011 INV 11083	700-A001	ADVANCE TRADIN	JH	C.O.D.	0.00	0.00	0.00	0.00	0.00	5,610.00	08/02/2011	20,000.00	0.00	5,610.00	44,231.0
12	18/01/2011 DN 11078	700-A001	ADVANCE TRADIN	JH	C.O.D.	0.00	0.00	0.00	0.00	0.00	200.00	08/02/2011	20,000.00	0.00	200.00	44,431.0
L3	23/01/2011 CN 01084	700-A001	ADVANCE TRADIN	JH		0.00	0.00	0.00	0.00	0.00	0.00	08/02/2011	20,000.00	-6.00	-6.00	44,425.0
14	24/01/2011 CN 01085	700-A001	ADVANCE TRADIN	JH		0.00	0.00	0.00	0.00	0.00	0.00	08/02/2011	20,000.00	-2.40	-2.40	44,422.6
.5	29/01/2011 INV0101/006	700-A001	ADVANCE TRADIN	JH	C.O.D.	0.00	0.00	0.00	0.00	0.00	810.00	08/02/2011	20,000.00	0.00	810.00	45,232.6
16	29/01/2011 INV1101/014	700-A001	ADVANCE TRADIN	JH	C.O.D.	0.00	0.00	0.00	0.00	0.00	810.00	08/02/2011	20,000.00	0.00	810.00	46,042.6
17	31/01/2011 CN 01086	700-A001	ADVANCE TRADIN	JH		0.00	0.00	0.00	0.00	0.00	0.00	08/02/2011	20,000.00	-200.00	-200.00	45,842.6
.8	31/01/2011 CN1101/001	700-A001	ADVANCE TRADIN	JH		0.00	0.00	0.00	0.00	0.00	0.00	08/02/2011	20,000.00	-3,200.00	-3,200.00	42,642.6
9	31/01/2011 FC 0001	700-A001	ADVANCE TRADIN	JH	C.O.D.	0.00	0.00	0.00	0.00	0.00	3,592.45	08/02/2011	20,000.00	0.00	3,592.45	46,235.0
0!	31/01/2011 INV 11098	700-A001	ADVANCE TRADIN	JH	C.O.D.	0.00	0.00	0.00	0.00	0.00	13,300.00	08/02/2011	20,000.00	0.00	13,300.00	59,535.0
21	31/01/2011 INV 11099	700-A001	ADVANCE TRADIN	JH	C.O.D.	0.00	0.00	0.00	0.00	0.00	31,500.00	08/02/2011	20,000.00	0.00	31,500.00	91,035.0
22	31/01/2011 INV 11103	700-A001	ADVANCE TRADIN	JH	C.O.D.	0.00	0.00	0.00	0.00	0.00	685.00	08/02/2011	20,000.00	0.00	685.00	91,720.0
23	31/01/2011 INV1101/010	700-A001	ADVANCE TRADIN	JH	C.O.D.	0.00	0.00	0.00	0.00	0.00	50,101.50	08/02/2011	20,000.00	0.00	50,101.50	141,821.5
24	31/01/2011 INV1101/013	700-A001	ADVANCE TRADIN	JH	C.O.D.	0.00	0.00	0.00	0.00	0.00	810.00	08/02/2011	20,000.00	0.00	810.00	142,631.5
25	31/01/2011 JV 00012	700-A001	ADVANCE TRADIN	JH	C.O.D.	0.00	0.00	0.00	0.00	0.00	0.00	08/02/2011	20,000.00	-685.00	-685.00	141,946.5
26	31/01/2011 OR 01007	700-A001	ADVANCE TRADIN	JH		0.00	0.00	0.00	0.00	0.00	0.00	08/02/2011	20,000.00	-3,000.00	-3,000.00	138,946.5
27	08/02/2011 INV 11090	700-A001	ADVANCE TRADIN	JH	C.O.D.	0.00	0.00	0.00	0.00	0.00	18,000.00	08/02/2011	20,000.00	0.00	18,000.00	156,946.5
28	08/02/2011 OR 01009	700-A001	ADVANCE TRADIN	JH		0.00	0.00	0.00	0.00	0.00	0.00	08/02/2011	20,000.00	-19,800.00	-19,800.00	137,146.5
19	03/03/2011 INV 11091	700-A001	ADVANCE TRADIN	JH	C.O.D.	0.00	0.00	0.00	0.00	0.00	33,980.00	08/02/2011	20,000.00	0.00	33,980.00	171,126.5
30	20/04/2011 INV 11094	700-A001	ADVANCE TRADIN	JH	C.O.D.	0.00	0.00	0.00	0.00	0.00	31,990.00	08/02/2011	20,000.00	0.00	31,990.00	203,116.5
1	05/05/2011 INV1102/002	700-A001	ADVANCE TRADIN	JH	C.O.D.	0.00	0.00	0.00	0.00	0.00	38,070.00	08/02/2011	20,000.00	0.00	38,070.00	241,186.5
2	08/08/2011 CN1108/008	700-A001	ADVANCE TRADIN	JH		0.00	0.00	0.00	0.00	0.00	0.00	08/02/2011	20,000.00	-1,980.00	-1,980.00	239,206.5
3	31/12/2011 INV0112/006	700-A001	ADVANCE TRADIN	JH	C.O.D.	0.00	0.00	0.00	0.00	0.00	685.00	08/02/2011	20,000.00	0.00	685.00	239,891.5
4	31/12/2011 INV0112/007	700-A001	ADVANCE TRADIN	JH	C.O.D.	0.00	0.00	0.00	0.00	0.00	280.00	08/02/2011	20,000.00	0.00	280.00	240,171.5
35	31/12/2011 INV0112/008	700-A001	ADVANCE TRADIN	JH	C.O.D.	0.00	0.00	0.00	0.00	0.00	280.00	08/02/2011	20,000.00	0.00	280.00	240,451.5
36	02/04/2014 INV1504/002	700-A001	ADVANCE TRADIN	JH	C.O.D.	0.00	0.00	0.00	0.00	0.00	742.00	08/02/2011	20,000.00	0.00	742.00	241,193.5
37						0.00	0.00	0.00	0.00	0.00	277,666.95		680,000.00	-36,473.40	241,193.55	
88 700	0-B001 BEST TECH ENGINEERING S	DN. BHD.														

Copy all require data to QCA template

4	A	В	С	D	E	F		G	Н	1	J	K	L	М
1	DocDate*	DocCode*	Customer	InvoiceTo	Term*	TotalAmo	Age	nt	Reference	Descriptio	Currency	IsTaxInclu	IsDeferre	Notes
2	30/11/1996	INV 0055	700-A001	ADVANCE	TRADING	3,500.00								
3	01/01/1997	INV 0005	700-A001	ADVANCE	C.O.D.	10,400.00								
4	08/08/2000	INV 0009	700-A001	ADVANCE	C.O.D.	12,000.00								
5	08/09/2000	INV 0013	700-A001	ADVANCE	TRADING	7,800.00								
6	30/11/2000	INV 0016	700-A001	ADVANCE	TRADING	7,200.00								
7	08/01/2011	OR 01001	700-A001	ADVANCE	C.O.D.	-7,600.00								
8	13/01/2011	INV 11086	700-A001	ADVANCE	C.O.D.	2,600.00								
9	15/01/2011	INV 11088	700-A001	ADVANCE	C.O.D.	2,721.00								
10	16/01/2011	INV 11083	700-A001	ADVANCE	C.O.D.	5,610.00								
11	18/01/2011	DN 11078	700-A001	ADVANCE	C.O.D.	200								
12	23/01/2011	CN 01084	700-A001	ADVANCE	C.O.D.	-6								
13	24/01/2011	CN 01085	700-A001	ADVANCE	C.O.D.	-2.4								
14	29/01/2011	INV0101/0	700-A001	ADVANCE	TRADING	810								
15	29/01/2011	INV1101/0	700-A001	ADVANCE	C.O.D.	810								
16	31/01/2011	CN 01086	700-A001	ADVANCE	TRADING	-200								
17	31/01/2011	CN1101/0	700-A001	ADVANCE	C.O.D.	-3,200.00								
18	31/01/2011	FC 0001	700-A001	ADVANCE	C.O.D.	3,592.45								
19	31/01/2011	INV 11098	700-A001	ADVANCE	C.O.D.	13,300.00								
20	31/01/2011					31,500.00								
21	31/01/2011					685								
22	31/01/2011					50,101.50								
23	31/01/2011					810	_	J						
24	31/01/2011					-685								
25	31/01/2011													
26	08/02/2011													
27	08/02/2011													
28	03/03/2011													
29	20/04/2011													
30	05/05/2011													
31	08/08/2011													
32	31/12/2011													
33	31/12/2011													
34	31/12/2011													
35	02/04/2014	INV1504/0	700-A001	ADVANCE	TRADING	742								
36														





the only thing require to adjust which is Document Date only

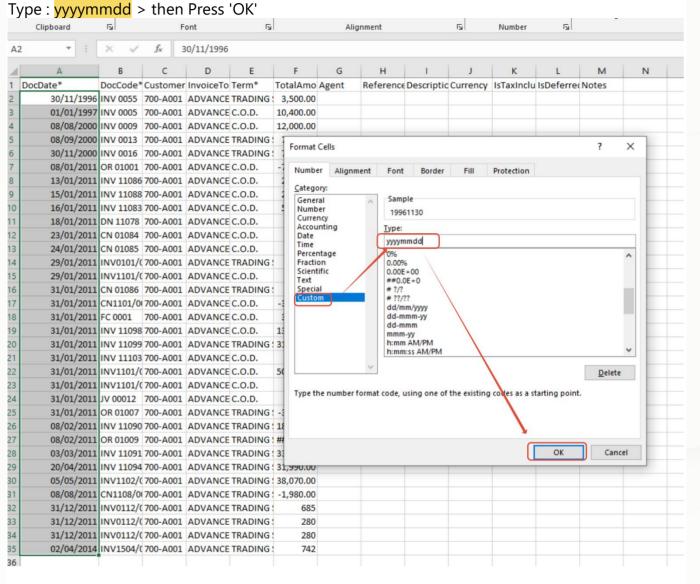
4th - highlight whole DocDate Column Value > then Press 'Format Cell'



4	А		В		С	D	Е	F	G	
1	DocDate*		DocCode*	Cų	stomer	InvoiceTo	Term*	TotalAmo	Agent	Refe
2	30/11/2	1996	INV 0055	70	-A001	ADVANCE	TRADING			
3	01/01/2	1997	INV 0005	70	-A001	ADVANCE	C.O.D.	10,400.00		
4	08/08/2	2000	INV 0009	70	-A001	ADVANCE	C.O.D.	12,000.00		
5	08/09/2	2000	INV 0013	70	-A001	ADVANCE	TRADING	7,800.00		
6	30/11/2	2000	INV 0016	70	-A001	ADVANCE	TRADING	7,200.00		
7	08/01/2	2011	OR 01001	70	-A001	ADVANCE	C.O.D.	-7,600.00		
8	13/01/2	2011	INV 11086	70	-A001	ADVANCE	C.O.D.	2,600.00		
9	15/01/2	2011	INV 11088	70	-A001	ADVANCE	C.O.D.	2,721.00		
10	16/01/2	2011	INV 11083	70	-A001	ADVANCE	C.O.D.	5,610.00		
11	18/01/	2011	11078 אח	70	LA001	ADMANCE	COD	200		
12	23/01/	Cali	bri ▼ 11		r A A	* \$ - %	, =	-6		
13	24/01/	В	<i>I</i> ≡ ◊	~	A + E	00. 0.0 .00	** *	-2.4		
14	29/01/2	2011	ΙΝΛΩΤΩΤ\(/υ	-AUU1	AUVANCE	TKADING	810		
15	29/01/	Sas	arch the men	116			C.O.D.	810		
16	31/01/2	360	ircii tile illeli	us			TRADING	-200		
17	31/01/	X	Cut				C.O.D.	-3,200.00		
18	31/01/		<u>С</u> ору				C.O.D.	3,592.45		
19	31/01/2	Ė	Paste Opti	ons			C.O.D.	13,300.00		
20	31/01/		<u></u>				TRADING:	31,500.00		
21	31/01/2						C.O.D.	685		
22	31/01/2		Paste <u>S</u> peci	al			C.O.D.	50,101.50		
23	31/01/2	ø	Smart <u>L</u> ook	up			C.O.D.	810		
24	31/01/2			•			C.O.D.	-685		
25	31/01/2		Insert				TRADING:	-3,000.00		
26	08/02/		<u>D</u> elete				TRADING	18,000.00		
27	08/02/		Clear Conte	ents			TRADING:	******		
28	03/03/	<u>/=</u>	Quick Anal	ysis			TRADING	33,980.00		
29	20/04/		Filt <u>e</u> r				TRADING	31,990.00		
30	05/05/		_				TRADING	38,070.00		
31	08/08/		S <u>o</u> rt			•	TRADING	-1,980.00		
32	31/12/		Get Data fro	om	Table/Ra	nge	TRADING	685		
33	31/12/	ţ	Insert Com	me	ıt		TRADING	280		
34	31/12/	-			1		TRADING	280		
35	02/04/	#- 0-	Format Cel				TRADING	742		
36			Pic <u>k</u> From I	Oro	p-down	List				
37			Define N <u>a</u> n	ne						
38		a	L <u>i</u> nk							
	4		Past Invoi	ces	Unloa	d Sample	(+)			

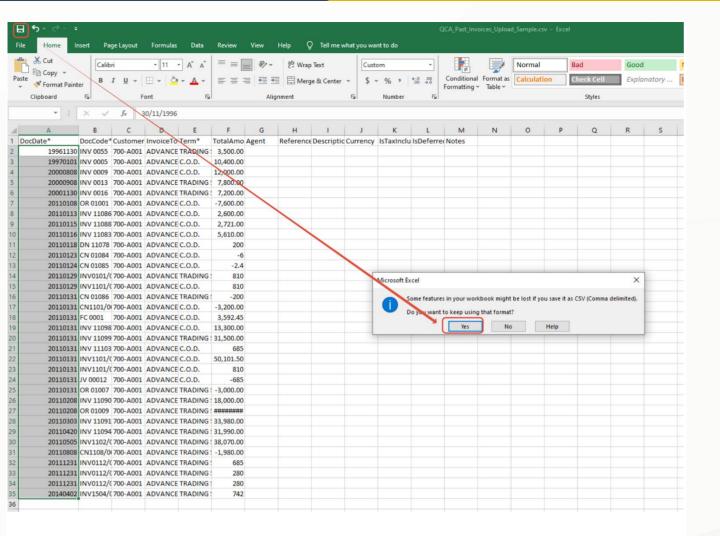


5th - after Press 'Format Cells' > below screen will prompt out > Choose Custom > insert



6th - below result date have change to QCA require format, then Press 'Save', Press 'Yes'

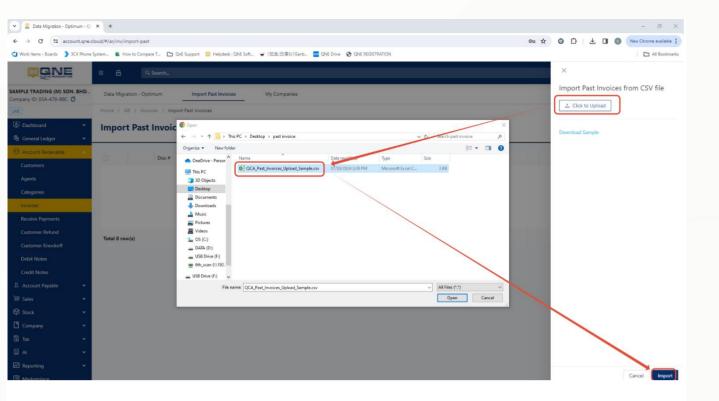




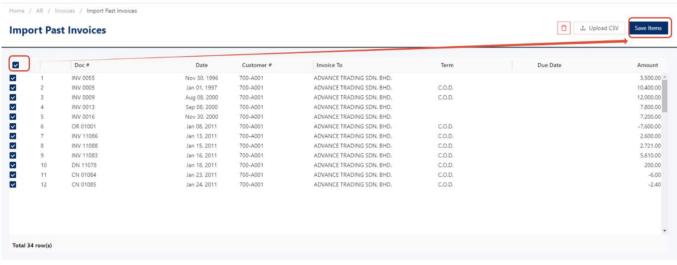
Now we try import

Comeback to import Screen > Press 'Click to Upload' > then Select your excel template > Press 'Open' > Then Press 'Import'





Then System will list out all the info from Excel template, User can tick all, then Press Save Item.



Import Done!



Home / AR / Invoices / Import Past Invoices **Import Past Invoices** ~ Customer # Term ✓ INV 0055 Nov 30, 1996 ADVANCE TRADING SDN. BHD. 3.500.00 4 700-A001 ✓ INV 0005 Jan 01, 1997 700-A001 ADVANCE TRADING SDN. BHD. 10,400.00 ✓ INV 0009 700-A001 ADVANCE TRADING SDN. BHD. C.O.D. 12,000.00 7,800.00 ✓ INV 0013 700-A001 Sep 08, 2000 ADVANCE TRADING SDN. BHD. Nov 30, 2000 ADVANCE TRADING SDN. BHD. ✓ OR 01001 Jan 08, 2011 700-A001 ADVANCE TRADING SDN. BHD. C.O.D. -7.600.00 ✓ INV 11086 700-A001 ADVANCE TRADING SDN. BHD. C.O.D. Jan 13, 2011 2,600.00 ✓ INV 11088 Jan 15, 2011 700-A001 ADVANCE TRADING SDN. BHD. C.O.D. 2,721.00 ✓ INV 11083 Jan 16, 2011 700-A001 ADVANCE TRADING SDN. BHD. C.O.D. 5.610.00 ADVANCE TRADING SDN. BHD. Jan 23, 2011 Jan 24, 2011 -6.00 -2.40 ✓ CN 01084 700-A001 ADVANCE TRADING SDN. BHD. C.O.D. ✓ CN 01085 700-A001 ADVANCE TRADING SDN. BHD. C.O.D. ✓ INV0101/006 Jan 29, 2011 700-A001 ADVANCE TRADING SDN. BHD. 810.00 700-A001 ADVANCE TRADING SDN. BHD. C.O.D. 810.00 ✓ INV1101/014 Jan 29, 2011 Total 34 row(s)



